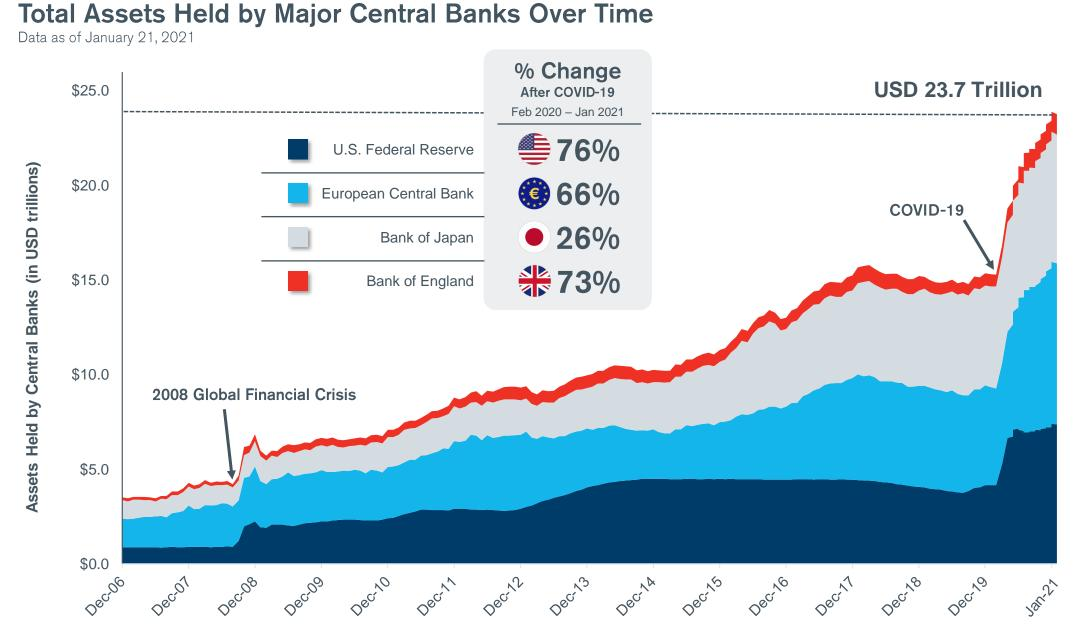


# COST OF CAPITAL IN THE CURRENT ENVIRONMENT

COVID-19 Update – January 21, 2021

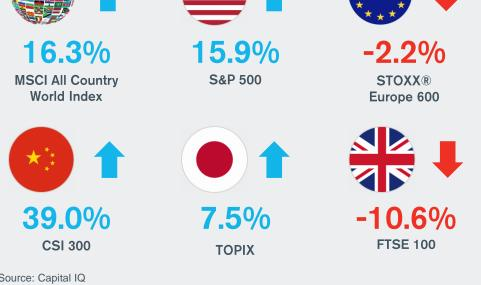


Sources: Bloomberg (Brazil, India), Capital IQ (other countries)



Sources: Capital IQ, FRED® Economic Data, European Central Bank, Bank of Japan, Bank of England

**Stock Market Performance Global Market Volatility Global Credit Spreads** Data as of January 21, 2021 Data as of January 21, 2021 Since the Wuhan Lockdown\* Data as of January 21, 2021 U.S. Corporate **Euro-Denominated** VIX Index (U.S.) VSTOXX (Europe) **Credit Spreads Corporate Credit Spreads** MAX during MAX during 18.8% 80.9 87.5 14.9% 2008 Global 2008 Global





in effective yields between the Bloomberg Barclays Pan-European High Yield Index (EUR) and the Bloomberg Barclays Euro Aggregate Corporate Bond Index. Long-term averages based on 1995 to present for VIX daily series,

1999 to present for VSTOXX daily series, 1996 to present for U.S. credit spread daily series, and 1998 to present for EUR-denominated credit spread monthly series

Source: Capital IQ

\*The first lockdown due to COVID-19 began on January 23, 2020 in Wuhan, China.



( )

ΊŰ

8.3%

U.S. vs. Eurozone Unemployment Rate

Source: U.S. Bureau of Labor Statistics, OECD

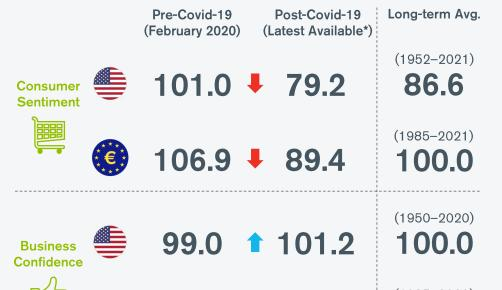
Latest Available\*

\*Data through December 2020 for the United States, and November 2020 for the Eurozone.

6.7%

#### **U.S. and Eurozone Consumer Sentiment** vs. Business Confidence

Data as of January 21, 2021



Real GDP Growth – Q1, Q2, & Q3 2020 Data as of January 21, 2021

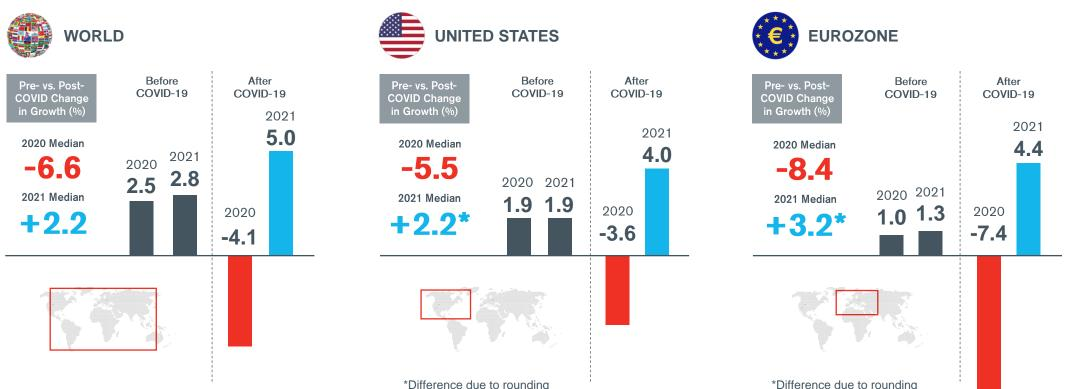
	<b>€</b> U.S.	Eurozone	👫 UK	🧐 China	Japan
QUARTER-ON- QUARTER GROWTH (%)	<b>Q1:</b> -1.3%↓	<b>Q1:</b> -3.7%↓	<b>Q1:</b> -3.0%↓	<b>Q1:</b> -9.7%↓	<b>Q1:</b> -0.5%
	<b>Q2:</b> -9.0%	<b>Q2:</b> -11.7%↓	<b>Q2:</b> -18.8% <b>↓</b>	<b>Q2:</b> 11.6%	<b>Q2:</b> -8.3% <b>↓</b>
	<b>Q3:</b> 7.5% <b>1</b>	<b>Q3:</b> 12.5%	<b>Q3:</b> 16.0%	<b>Q3:</b> 3.0%	<b>Q3:</b> 5.3%
ANNUALIZED QUARTER-ON- QUARTER GROWTH (%)	<b>Q1:</b> -5.0%↓ <b>Q2:</b> -31.4%↓ <b>Q3:</b> 33.4%↑	<b>Q1:</b> -14.1%↓ <b>Q2:</b> -39.2%↓ <b>Q3:</b> 60.0%↑	Q1: -11.5%↓ Q2: -56.4%↓ Q3: 81.1%↑	<b>Q1:</b> -33.5%↓ <b>Q2:</b> 55.1%↑ <b>Q3:</b> 12.6%↑	Q1: -2.1%↓ Q2: -29.2%↓ Q3: 22.9%↑

Sources: FRED® Economic Data (Eurozone, Japan, U.S.), National Bureau of Statistics of China, UK's Office for National Statistics

Quarter-on-quarter growth based on the growth rate from Q4 2019 to Q1 2020, Q1 2020 to Q2 2020 and Q2 2020 to Q3 2020. This rate is annualized by computing the compounded growth rate for four quarters as follows: (1 + Real GDP Q/Q Growth)^4. The annualized rate shows what the quarterly change would be if it lasted a full year

### Real GDP Growth (%) Estimates (Median)

Data as of January 21, 2021





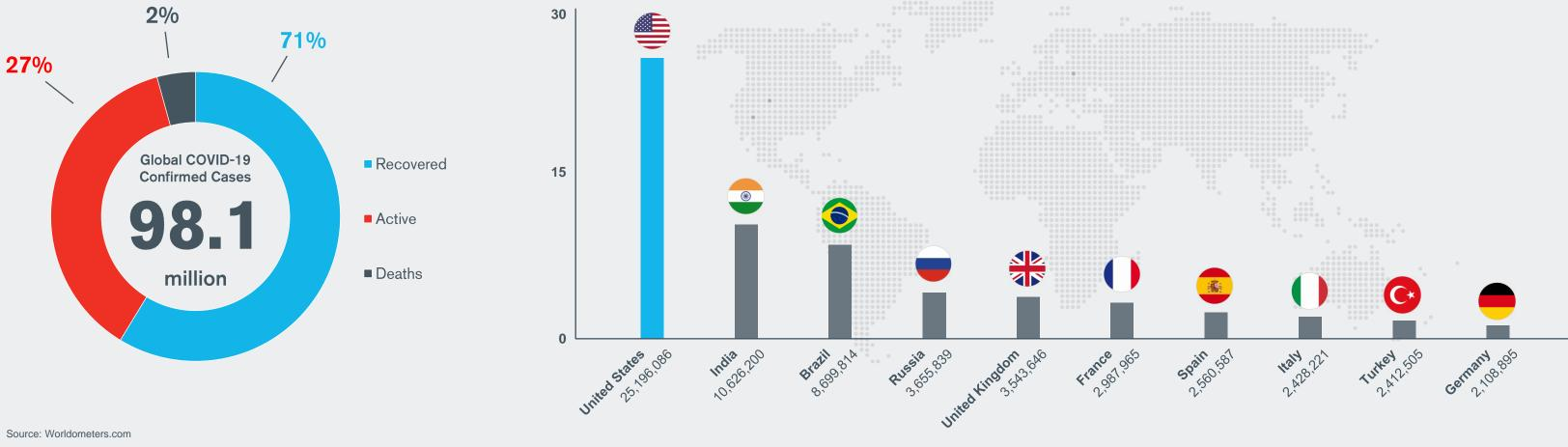
Sources: Michigan University's Index of Consumer Sentiment, OECD's Business Confidence Index, European Commission business and consumer surveys [The same methodology that the European Commission uses to standardize its Economic Sentiment Indicator (ESI) was applied to the Eurozone Consumer Confidence and Business Climate Indicator series.]

\*Data through January 2021 for Consumer Confidence. Business Confidence through November and December 2020 in U.S. and Eurozone respectively.

\*Difference due to rounding

Sources: OECD, IMF, World Bank, Blue Chip Economic Indicators, Consensus Economics, EIU, Fitch Ratings, IHS Markit, Moody's Analytics, Oxford Economics, S&P Global Ratings Before COVID-19 median estimates based on data released in December 2019 and early January of 2020. After COVID-19 median estimates based on data available as of the date noted above.

#### **Top 10 Countries by Confirmed Cases**



Source: Worldometers.com

Duff & Phelps is the world's premier provider of governance, risk and transparency solutions. We work with clients across diverse sectors in the areas of valuation, corporate finance, disputes and investigations, cyber security, claims administration and regulatory compliance. With Kroll, the leading global provider of risk solutions, and Prime Clerk, the leader in complex business services and claims administration, our firm has nearly 4,000 professionals in 25 countries around the world. For more information, visit www.duffandphelps.com

## **Tracking COVID-19**

Data as of January 21, 2021