

INDUSTRY INSIGHTS

Healthcare Services Sector Update

Early Spring 2021





Q Highlights

The **S&P Healthcare Services**Index decreased by 4.5% over the last month, compared to the S&P 500 Index, which increased 1.0% over the same period.

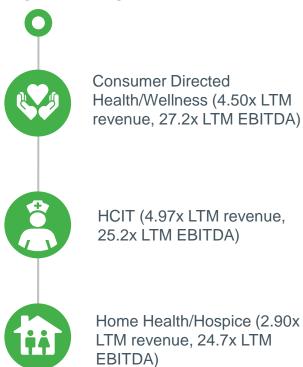
Over the past month:

The sectors that experienced the most growth were Assisted/Independent Living (up 15.2%), Contract Research Organizations (up 6.6%) and Healthcare REITS (up 5.5%).

The sectors that experienced the largest decline were Telemedicine (down 18.0%), Dialysis Services (down 15.7%) and Home Medical Equipment/Durable Equipment (down 10.6%).

The current average Last Twelve Months (LTM) revenue and LTM EBITDA multiples for the healthcare services industry overall are 1.93x and 10.0x, respectively.

THE SECTORS WITH THE HIGHEST VALUATION MULTIPLES





Contract Research Organizations (3.72x LTM revenue, 22.4x LTM EBITDA)

Healthcare Services Sector Update.

Market Sector	No. of	Equity	Average %	6 Change	LTM M	ultiples	Earnings Ratio		PEG Ratio
	Companies	Mkt. Value (\$mn)	1 mo	12 mo	Rev	EBITDA	LTM	2021E	
Providers									
Acute Care Hospitals	4	\$75,629	3.7%	35.4%	1.34x	9.7x	10.7x	12.5x	1.5x
Assisted/Independent Living	3	1,343	15.2%	(3.5%)	1.70x	15.3x	10.5x	17.6x	NM
Behavioral Health	3	20,109	2.1%	27.9%	0.43x	20.9x	35.0x	25.2x	1.7x
Dialysis Services	2	31,499	(15.7%)	6.1%	1.82x	9.5x	16.0x	12.5x	0.8x
Healthcare Staffing	2	3,855	2.5%	1.0%	1.21x	17.9x	49.2x	21.0x	2.5x
Home Health/Hospice	7	29,620	(10.3%)	41.3%	2.90x	24.7x	34.4x	29.2x	2.5x
Rehabilitation	4	14,318	5.1%	21.7%	4.44x	17.2x	30.7x	27.5x	2.0x
Skilled Nursing	3	5,595	2.2%	64.9%	1.35x	16.0x	26.2x	23.8x	1.6x
Providers – Other	4	5,316	0.2%	76.4%	5.76x	17.4x	NM	28.7x	NM
Payors/Managed Care									
Commercial Managed Care	5	\$515,909	(1.8%)	25.4%	2.74x	10.7x	15.4x	14.6x	1.2x
Government Managed Care	2	46,619	(2.9%)	28.3%	0.50x	9.2x	19.0x	14.0x	1.7x
Specialty Managed Care	2	1,149,801	(0.0%)	0.0%	0.44x	5.9x	13.2x	11.8x	NM
Consumer Directed Health/Wellness	4	\$8,690	1.2%	28.2%	4.50x	27.2x	20.5x	32.2x	0.1x
Telemedicine	2	\$38,969	(18.0%)	65.6%	NM	NM	NM	NM	NM
HCIT	26	\$105,084	(4.3%)	39.8%	4.97x	25.2x	32.6x	28.2x	2.4x
Other Outsourced Services									
Care Management/Third-Party Administrator	4	\$8,843	0.3%	19.3%	1.65x	14.1x	35.8x	19.3x	0.7x
Clinical Laboratories	9	69,214	(1.6%)	51.3%	3.02x	12.2x	22.4x	16.8x	1.4x
Contract Research Organizations	6	90,616	6.6%	41.8%	3.72x	22.4x	40.0x	24.3x	1.7x
Hospital Vendors	4	8,295	(6.2%)	13.0%	2.51x	12.0x	21.6x	26.4x	2.6x
Product	-	#00.004	(F.00())	00.00/	0.04	44.7	40.4	40.0	4.4
Distribution	7	\$80,081	(5.8%)	29.2%	0.81x	11.7x	19.1x	13.8x	1.1x
Home Medical Equipment	5	\$4,384	(10.6%)	78.6%	2.25x	12.9x	6.6x	25.8x	1.0x
Healthcare RETS	15	\$96,680	5.5%	(6.9%)	11.84x	18.6x	28.8x	33.2x	NM

Healthcare Services Sector Update ..

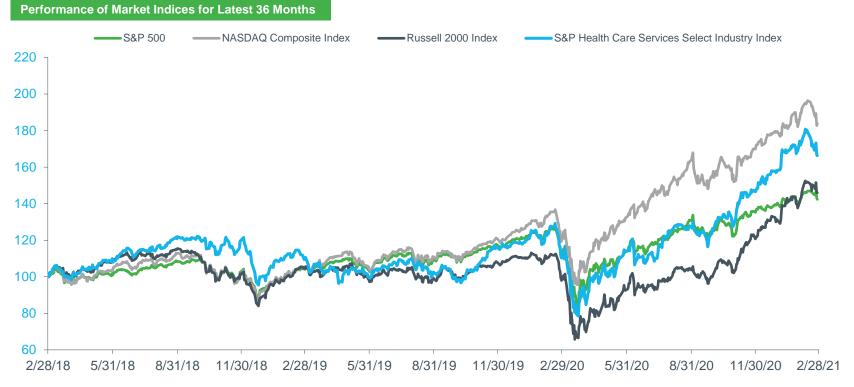
Market hading	Value at	% Change			
Market Indices	2/28/2021	1 mo	YTD	12 mo	36 m o
S&P 500	3,811.1	1.0%	1.5%	29.0%	40.4%
NASDAQ Composite Index	13,192.3	(1.6%)	2.4%	54.0%	81.4%
Russell 2000 Index	2,201.1	3.5%	11.5%	49.1%	45.5%
S&P Composite 1500 Health Care Facilities (Sub Ind)	438.2	1.7%	4.0%	33.2%	66.3%
S&P Composite 1500 Health Care Providers & Services (Industry)	1,135.1	(1.7%)	(2.4%)	24.4%	32.9%
S&P Composite 1500 Managed Health Care (Sub Ind)	2,013.1	0.1%	(4.9%)	26.3%	40.2%
S&P Health Care Services Select Industry Index	15,514.9	(4.5%)	5.1%	50.8%	63.1%

Interest Rates	Value at 2/28/2021	1 mo ago	3 m o ago	12 mo ago
LIBOR - USD - 6 months	0.20%	0.22%	0.26%	1.40%
U.S. Treasury - 2 years	0.14%	0.11%	0.17%	0.86%
U.S. Treasury - 5 years	0.77%	0.43%	0.43%	0.92%
U.S. Treasury - 10 years	1.46%	1.08%	0.93%	1.13%
U.S. Treasury - 30 years U.S. Prime Rate	2.19% 3.25%	1.85% 3.25%	1.68% 3.25%	1.67% 4.75%

	No. of	Ag. Equity	% Total	% Ag	Average Stock Performance			
Capitalization Profile	Co's	Mkt. Value	No. of Co's	Mkt. Value	1 mo	YTD	12 m o	36 m o
> \$5 billion	50	\$1,150,985	40.7%	90.3%	(3.0%)	0.9%	33.2%	87.5%
\$1 billion - \$5 billion	44	111,281	35.8%	8.7%	(1.2%)	8.0%	59.8%	107.4%
\$250 million - \$1 billion	19	11,319	15.4%	0.9%	2.2%	16.0%	65.3%	128.8%
\$100 million - \$250 million	4	828	3.3%	0.1%	4.9%	20.1%	92.7%	101.7%
< \$100 million	6	368	4.9%	0.0%	11.9%	53.7%	0.9%	(30.6%)
Total/Average (\$mn)	123	\$1,274,781	100.0%	100.0%	3.0%	19.7%	50.4%	79.0%



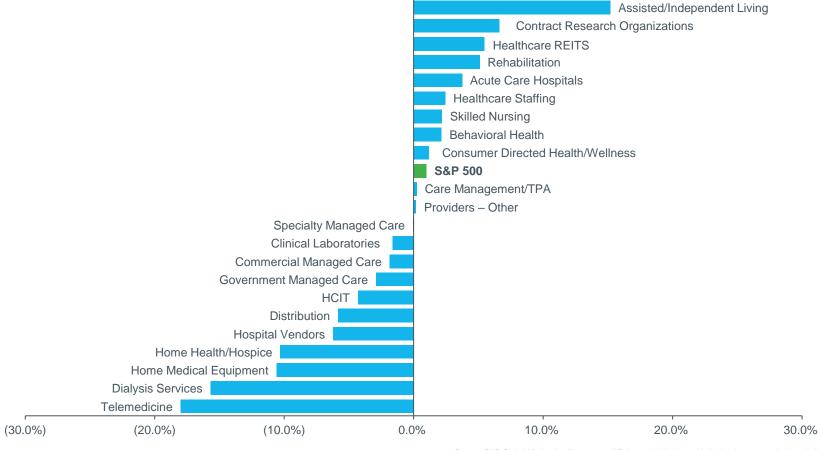
Healthcare Services Market Performance





Healthcare Services Sector Change ...

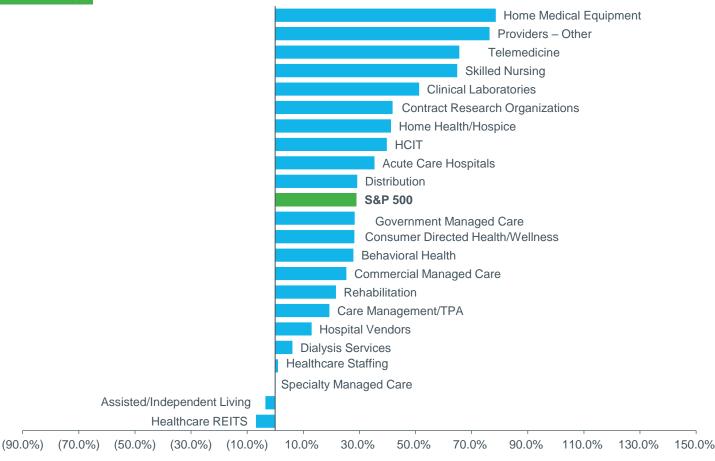
Average % - 1 Month Change



C

Healthcare Services Sector Change ...

Average % - 12 Month Change



Healthcare Services Multiples

Overview of Subsector EV/LTM EBITDA



Healthcare SPAC Overview.

SPAC	Equity	Equity		Date			
SPAC	Mkt. Value (\$mm)	Target	IPO	Liquidation	Description of Target	Sponsor	
Alpha Healthcare Acquisition Corp.	\$149	Humacyte, Inc.	9/17/20	9/17/22	Humacyte, Inc., a medical research, discovery, and development company, focuses on developing and commercializing a proprietary technology based on human tissue-based products for application in regenerative medicine and vascular surgery.	AHAC Sponsor, Mizuho Securities	
ARYA Sciences Acquisition Corp III	\$301	Nautilus Biotechnology, Inc.	8/6/20	8/6/22	Nautilus Biotechnology, Inc. operates as biotech company that develops a platform using computational techniques, cloud computing, AI technologies, and blood tests to detect cancer and potentially other health issues at an early stage.	Perceptive Advisors LLC	
Big Rock Partners Acquisition Corp.	\$104	NeuroRx, Inc.	11/20/17	4/23/21	NeuroRx, Inc. operates as a clinical stage-small molecule pharmaceutical company which develops novel therapeutics for the treatment of central nervous system disorders.	Big Rock Partners, LLC(Richard Akerman	
CM Life Sciences, Inc.	\$1,107	Sema4	9/1/20	9/1/22	Mount Sinai Genomics, Inc., doing business as Sema4, develops tests to improve the diagnosis, treatment, and prevention of disease.	Casdin Capital, Corvex Management	
Deerfield Healthcare Technology Acquisitions Corp.	\$228	CareMax Medical Group, L.L.C.	7/16/20	7/17/22	CareMax Medical Group, L.L.C. owns and operates medical clinics providing primary care.	Deerfield Management Company, L.P.	
Falcon Capital Acquisition Corp.	\$470	Sharecare, Inc.	9/21/20	9/21/22	Sharecare, Inc. provides an online health and wellness engagement platform that gives consumers with a personal results-oriented experience by connecting them to health resources and programs.	Ariliam Group, Eagle Equity Partners	
Fortress Value Acquisition Corp. II	\$442	ATI Holdings, Inc.	8/12/20	8/12/22	ATI Holdings, Inc. provides rehabilitation services.	Fortress Credit	
GigCapital2, Inc.	\$219	UpHealth, Inc./Cloudbreak LLC	6/5/19	3/10/21	UpHealth, Inc./Cloudbreak LLC comrprises digital healthcare services.	Altium Capital Management LP	

Healthcare SPAC Overview ...

SPAC	Equity			Date		
	Mkt. Value (\$mm)	Target	IPO	Liquidation	Description of Target	Sponsor
GX Acquisition Corp.	\$363	Celularity Inc.	5/20/19	5/20/21	Celularity Inc., a biopharmaceutical company, develops placental- derived off-the-shelf therapeutic and cellular medicines for cancer, infectious diseases, and degenerative diseases.	GX Sponsor LLC(Trimaran Capital)
HighCape Capital Acquisition Corp.	\$212	Quantum-Si incorporated	9/3/20	3/4/22	Quantum-Si incorporated operates first next-generation protein sequencing platform for healthcare industries.	High Cape Capital(Kevin Rakin)
Hudson Executive Investment Corp.	\$556	Groop Internet Platform Inc.	6/9/20	6/9/22	Groop Internet Platform Inc., doing business as Talkspace, operates an online platform that connects users and therapist for one-on-one discussions, chats, and video interfaces.	Hec Spnosor LLC(Doug Braunstein, Douç
Leisure Acquisition Corp.	\$88	Ensysce Biosciences, Inc.	5/13/20	5/14/22	Ensysce Biosciences, Inc. operates as a biotechnology company that develops abuse-resistant drug technologies.	Jaws Sponsor LLC(Barry Sternlicht)
Longevity Acquisition Corporation	\$34	4D pharma plc	8/28/18	5/29/21	4D pharma plc, together with its subsidiaries, engages in the research, development, and production of live biotherapeutic products.	BIP GP LLC(Weiss Asset Management)
Sandbridge Acquisition Corporation	\$292	Ow let Baby Care Inc.	9/15/20	9/15/22	Ow let Baby Care Inc. develops and manufactures a monitor that tracks babies breathing and heart rate.	Sandbridge Capital, LLC, PIMCO
Vesper Healthcare Acquisition Corp.	\$618	Edge Systems, LLC	9/29/20	9/29/22	Edge Systems, LLC designs, develops, manufactures, markets, and sells aesthetic technologies and products.	BLS Investor Group LLC(Bernard Schw a
VG Acquisition Corp.	\$724	23andMe, Inc.	10/1/20	10/1/22	23andMe, Inc. provides consumer genetics and research services.	Virgin Group

SPACs Actively Seeking Healthcare Targets

CDAC	Equity	D	ate			
SPAC	Mkt. Value (\$mm)	IPO	Liquidation	Sponsor		
AGBA Acquisition Limited	\$21	5/14/19	5/16/21	Agba Holding Limited		
Amplitude Healthcare Acquisition Corporation	128	9/29/20	9/29/22	Amplitude Healthcare Holdings Llc		
CA Healthcare Acquisition Corp.	0	1/26/21	1/26/23	Covington Associates, Pleasant Bay Capital Partners		
Capstar Special Purpose Acquisition Corp.	354	7/2/20	7/2/22	Capstar Partners, PIMCO		
Chardan Healthcare Acquisition 2 Corp.	112	4/24/20	4/24/22	Chardan Capital Markets		
CHP Merger Corp.	386	11/21/19	11/20/21	Concord Health Partners		
DFP Healthcare Acquisitions Corp.	314	3/11/20	3/11/22	Deerfield Management Company, L.P.		
Edoc Acquisition Corp.	120	11/9/20	8/9/22	American Physicians LLC		
Galileo Acquisition Corp.	179	10/18/19	7/17/21	Galileo Founders Gp Corp.		
Health Assurance Acquisition Corp.	648	11/12/20	11/12/22	HAAC Sponsor, LLC		
Healthcare Services Acquisition Corporation	405	12/22/20	12/22/22	BlackRock, Inc.		
Islew orth Healthcare Acquisition Corp.	181	2/24/21	8/25/22	Islew orth Healthcare Sponsor (Allen Weiss)		
LifeSci Acquisition II Corp.	112	11/20/20	11/20/22	LifeSci Capital LLC		
Malacca Straits Acquisition Company Limited	181	7/15/20	1/13/22	Malacca Straits Management Company Limited		
Roth CH Acquisition II Co.	151	12/10/20	6/10/22	Roth Capital, Craig-Hallum		
SCP & CO Healthcare Acquisition Company	0	1/21/21	1/21/23	SCP & CO Sponsor, LLC		
Therapeutics Acquisition Corp.	253	7/8/20	7/8/22	Bain Capital Life Sciences Investors, LLC		
Viveon Health Acquisition Corp.	253	12/23/20	3/24/22	Viveon Health LLC		

Appendix | Selcted Companies

Acute Care Hospitals (4)

Community Health Systems, Inc. (NYSE:CYH), HCA Healthcare, Inc. (NYSE:HCA), Tenet Healthcare Corporation (NYSE:THC), Universal Health Services, Inc. (NYSE:UHS)

Assisted/Independent Living (3)

Brookdale Senior Living Inc. (NYSE:BKD), Capital Senior Living Corporation (NYSE:CSU), Five Star Senior Living Inc. (NasdaqCM:FVE)

Behavioral Health (3)

Acadia Healthcare Company, Inc. (NasdagGS:ACHC), Magellan Health, Inc. (NasdagGS:MGLN), Oak Street Health, Inc. (NYSE:OSH)

Dialysis Services (2)

DaVita Inc. (NYSE:DVA), Fresenius Medical Care AG & Co. KGaA (DB:FME)

Healthcare Staffing (2)

AMN Healthcare Services, Inc. (NYSE:AMN), Cross Country Healthcare, Inc. (NasdaqGS:CCRN)

Home Health/Hospice (7)

Addus HomeCare Corporation (NasdaqGS:ADUS), Amedisys, Inc. (NasdaqGS:AMED), Chemed Corporation (NYSE:CHE), LHC Group, Inc. (NasdaqGS:LHCG), ModivCare Inc. (NasdaqGS:MODV), Option Care Health, Inc. (NasdaqGS:OPCH), Pennant Group, Inc. (NasdaqGS:PNTG)

Rehabilitation (4)

Encompass Health Corporation (NYSE:EHC), The Joint Corp. (NasdagCM:JYNT), Select Medical Holdings Corporation (NYSE:SEM), U.S. Physical Therapy, Inc. (NYSE:USPH)

Skilled Nursing (3)

Genesis Healthcare, Inc. (NYSE:GEN), National HealthCare Corporation (AMEX:NHC), The Ensign Group, Inc. (NasdagGS:ENSG)

Providers - Other (4)

1Life Healthcare, Inc. (NasdagGS:ONEM), MEDNAX, Inc. (NYSE:MD), RadNet, Inc. (NasdagGM:RDNT), Surgery Partners, Inc. (NasdagGS:SGRY)

Commercial Managed Care (5)

Anthem, Inc. (NYSE:ANTM), Cigna Corporation (NYSE:CI), Humana Inc. (NYSE:HUM), Progyny, Inc. (NasdaqGS:PGNY), UnitedHealth Group Incorporated (NYSE:UNH)

Government Managed Care (2)

Centene Corporation (NYSE:CNC), Molina Healthcare, Inc. (NYSE:MOH)

Specialty Managed Care (2)

Assurant, Inc. (NYSE:AIZ), Triple-S Management Corporation (NYSE:GTS)

Consumer Directed Health and Wellness (4)

Benefitfocus, Inc. (NasdagGM:BNFT), Castlight Health, Inc. (NYSE:CSLT), HealthEquity, Inc. (NasdagGS:HQY), Tivity Health, Inc. (NasdagGS:TVTY)

Appendix | Selcted Companies

Telemedicine (2)

American Well Corporation (NYSE:AMWL), Teladoc Health, Inc. (NYSE:TDOC)

HCIT (26)

1Life Healthcare, Inc. (NasdaqGS:ONEM), Accolade, Inc. (NasdaqGS:ACCD), Allscripts Healthcare Solutions, Inc. (NasdaqGS:MDRX), Cerner Corporation (NasdaqGS:CERN), Certara, Inc. (NasdaqGS:CERT), Change Healthcare Inc. (NasdaqGS:CHNG), Computer Programs and Systems, Inc. (NasdaqGS:CPSI), Craneware plc (AIM:CRW), Evolent Health, Inc. (NYSE:EVH), GoodRx Holdings, Inc. (NasdaqGS:GDRX), Health Catalyst, Inc. (NasdaqGS:HCAT), HealthStream, Inc. (NasdaqGS:HSTM), HMS Holdings Corp. (NasdaqGS:HMSY), Inovalon Holdings, Inc. (NasdaqGS:INOV), Medica Group Plc (LSE:MGP), NantHealth, Inc. (NasdaqGS:NH), National Research Corporation (NasdaqGS:NRC), NextGen Healthcare, Inc. (NASDAQ:NXGN), Omnicell, Inc. (NasdaqGS:OMCL), OptimizeRx Corporation (NASDAQ:OPRX), Phreesia, Inc. (NYSE:PHR), Premier, Inc. (NasdaqGS:PINC), R1 RCM Inc. (NasdaqGS:RCM), Signify Health, Inc. (NYSE:SGFY), Streamline Health Solutions, Inc. (NasdaqCM:STRM), Tabula Rasa HealthCare, Inc. (NasdaqGM:TRHC)

Care Management/TPA (4)

CorVel Corporation (NasdaqGS:CRVL), Crawford & Company (NYSE:CRD.B), eHealth, Inc. (NasdaqGS:EHTH), Maximus, Inc. (NYSE:MMS)

Clinical Laboratories (9)

Biodesix, Inc. (NasdaqGM:BDSX), Fulgent Genetics, Inc. (NasdaqGM:FLGT), Invitae Corporation (NYSE:NVTA), Laboratory Corporation of America Holdings (NYSE:LH), Progenity, Inc. (NasdaqGM:PROG), Psychemedics Corporation (NasdaqCM:PMD), Quest Diagnostics Incorporated (NYSE:DGX), Sonic Healthcare Limited (ASX:SHL), Sotera Health Company (NasdaqGS:SHC)

Contract Research Organizations (6)

Charles River Laboratories International, Inc. (NYSE:CRL), ICON Public Limited Company (NasdaqGS:ICLR), Syneos Health, Inc. (NasdaqGS:SYNH), PPD (NasdaqGS:PPD), PRA Health Sciences, Inc. (NasdaqGS:PRAH), IQVIA Holdings Inc. (NYSE:IQV)

Hospital Vendors (4)

American Shared Hospital Services (AMEX:AMS), Healthcare Services Group, Inc. (NasdagGS:HCSG), Sharps Compliance Corp. (NasdagCM:SMED), Stericycle, Inc. (NasdagGS:SRCL)

Distribution (7)

AdaptHealth Corp. (NasdaqCM:AHCO), AmerisourceBergen Corporation (NYSE:ABC), Cardinal Health, Inc. (NYSE:CAH), Henry Schein, Inc. (NasdaqGS:HSIC), McKesson Corporation (NYSE:MCK), Owens & Minor, Inc. (NYSE:OMI), Patterson Companies, Inc. (NasdaqGS:PDCO)

Home Medical Equipment (5)

AdaptHealth Corp. (NasdaqCM:AHCO), Apria, Inc. (NasdaqGS:APR), Great Elm Group, Inc. (NasdaqGS:GEG), Protech Home Medical Corp. (TSXV:PTQ), Viemed Healthcare, Inc. (TSX:VMD)

Healthcare REITs (15)

CareTrust REIT, Inc. (NasdaqGS:CTRE), Community Healthcare Trust Incorporated (NYSE:HCT), Healthcare Realty Trust Incorporated (NYSE:HR), Healthcare Trust of America, Inc. (NYSE:HTA), LTC Properties, Inc. (NYSE:LTC), Medical Properties Trust, Inc. (NYSE:MPW), National Health Investors, Inc. (NYSE:NHI), New Senior Investment Group Inc. (NYSE:SNR), Omega Healthcare Investors, Inc. (NYSE:OHI), Physicians Realty Trust (NYSE:DOC), Sabra Health Care REIT, Inc. (NasdaqGS:SBRA), Diversified Healthcare Trust (NasdaqGS:DHC), Universal Health Realty Income Trust (NYSE:UHT), Ventas, Inc. (NYSE:VTR), Welltower Inc. (NYSE:WELL)

For the detailed February trading multiples for individual healthcare services companies, please contact one of our professionals below.

Brooks Dexter

Managing Director
Head of Healthcare M&A
Los Angeles
+1 310 850 8714
brooks.dexter@duffandphelps.com

Eric Coburn

Managing Director New York +1 917 692 6283 eric.coburn@duffandphelps.com

Philip Smith

Managing Director Minneapolis +1 612 590 1956 philip.smith@duffandphelps.com

Jordan Lampos

Director
Dallas
+1 818 665 9637
jordan.lampos@duffandphelps.com

Priyanka Sharma

Director
New York
+1 917 455 8308
priyanka.sharma@duffandphelps.com

Peter Machmeier

Vice President
Minneapolis
+1 612 849 3792
peter.machmeier@duffandphelps.com

Cray Yoo

Vice President Los Angeles +1 310 498 2500

cray.yoo@duff and phelps.com

About Duff & Phelps, A Kroll Business

For nearly 100 years, Duff & Phelps has helped clients make confident decisions in the areas of valuation, real estate, taxation and transfer pricing, disputes, M&A advisory and other corporate transactions. For more information, visit www.duffandphelps.com.

About Kroll

Kroll is the world's premier provider of services and digital products related to governance, risk and transparency. We work with clients across diverse sectors in the areas of valuation, expert services, investigations, cyber security, corporate finance, restructuring, legal and business solutions, data analytics and regulatory compliance. Our firm has nearly 5,000 professionals in 30 countries and territories around the world. For more information, visit www.kroll.com.

M&A advisory, capital raising and secondary market advisory services in the United States are provided by Duff & Phelps Securities, LLC. Member FINRA/SIPC. Pagemill Partners is a Division of Duff & Phelps Securities, LLC. M&A advisory, capital raising and secondary market advisory services in the United Kingdom are provided by Duff & Phelps Securities Ltd. (DPSL), which is authorized and regulated by the Financial Conduct Authority. Valuation Advisory Services in India are provided by Duff & Phelps India Private Limited under a category 1 merchant banker license issued by the Securities and Exchange Board of India.

The material in this report is for information purposes only and is not intended to be relied upon as financial, accounting, tax, legal or other professional advice. This report does not constitute, and should not be construed as soliciting or offering any investment or other transaction, identifying securities for you to purchase or offer to purchase, or recommending the acquisition or disposition of any investment. Duff & Phelps does not guarantee the accuracy or reliability of any data provided from third party resources. Although we endeavor to provide accurate information from third party sources, there can be no guarantee that such information is accurate as of the date it is received or that it will continue to be accurate in the future.