


Market Report

Special Purpose Acquisition Companies



2021 Executive Summary

Q 2021 Highlights*



^{*} Data represents the 12 months ended December 31, 2021

The Special Purpose Acquisition Company ("SPAC") market experienced continued momentum throughout 2021 with a record number of IPOs during the year and an additional 272 SPACs currently filed to IPO in 2022. Average IPO proceeds declined from \$336.5 million in 2020 to \$266.0 million in 2021.

Despite certain challenges, including a more competitive PIPE financing environment and heightened SEC scrutiny, SPACs have proven to be an attractive transaction alternative as only one SPAC liquidated in 2021. However, 33 SPACs that are actively seeking targets have under six months left to complete a de-SPAC transaction and thus the number of liquidated SPACs will likely increase in 2022.

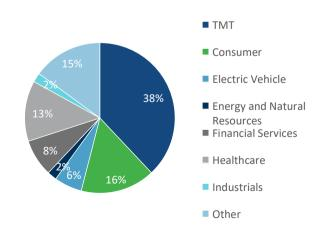
With just under 200 de-SPAC transactions completed in 2021 and another 267 announced, the SPAC market is primed to continue its upward trajectory in 2022. Additionally, SPACs actively searching for targets represent over \$156 billion of IPO proceeds available for potential de-SPAC transactions.

2021 SPAC Market Transaction Activity

Completed Transactions

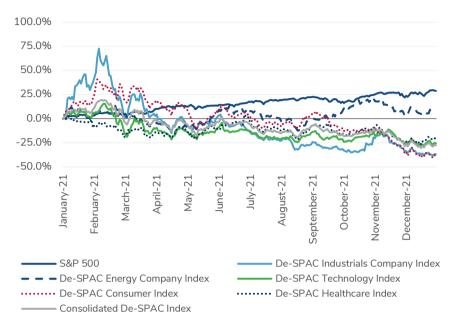
■ TMT Consumer Electric Vehicle 33% ■ Energy and Natural Resources ■ Financial Services Healthcare Industrials Other

Pending Transactions



2021 Executive Summary

De-SPAC Performance of Market Indexes*



| Total Returns | |
|-------------------------------|---------|
| S&P 500 | 28.79% |
| Consolidated De-SPAC Index | -27.64% |
| De-SPAC Energy Index | 5.66% |
| De-SPAC Healthcare Index | -19.72% |
| De-SPAC Technology Index | -25.57% |
| De-SPAC Industrials Index | -36.91% |
| De-SPAC | -38.69% |

2021 League Tables

IPO Underwriters

| | NO. Of | Bookrunner |
|-------------------|--------|---------------|
| Underwriter | Deals | Volume (\$mn) |
| Citigroup | 108 | \$39,623.6 |
| Goldman Sachs | 66 | \$26,113.3 |
| Credit Suisse | 62 | \$23,350.3 |
| Bank of America | 50 | \$17,545.9 |
| Morgan Stanley | 46 | \$16,428.1 |
| Cantor Fitzgerald | 60 | \$16,158.2 |
| J.P. Morgan | 41 | \$15,486.1 |
| Barclays | 46 | \$15,424.0 |
| Deutsche Bank | 37 | \$14,039.6 |
| Jefferies | 44 | \$11,721.0 |
| | | |

IPO Legal Advisors

| | No. of | Total Deal |
|--------------------------------------|--------|---------------|
| Counsel | Deals | Volume (\$mn) |
| Ellenoff Grossman & Schole | 148 | \$33,989.7 |
| Kirkland & Ellis | 106 | \$33,794.7 |
| Skadden, Arps, Slate, Meagher & Flom | 88 | \$28,716.6 |
| Davis Polk & Wardwell | 82 | \$27,584.5 |
| White & Case | 79 | \$25,687.8 |
| Ropes & Gray | 63 | \$24,035.3 |
| Weil, Gotshal & Manges | 26 | \$12,072.5 |
| Latham & Watkins | 38 | \$12,033.8 |
| Graubard Miller | 54 | \$11,617.5 |
| Paul Hastings | 41 | \$10,316.8 |
| | | |

DE-SPAC Financial Advisors

| | No. of | Total Deal Value |
|-----------------|--------|------------------|
| Underwriter | Deals | (\$mn) |
| Goldman Sachs | 50 | \$166,380.5 |
| Morgan Stanley | 37 | \$159,875.4 |
| J.P. Morgan | 51 | \$148,793.9 |
| Citigroup | 42 | \$132,154.2 |
| Barclays | 29 | \$88,544.5 |
| Credit Suisse | 41 | \$87,103.0 |
| Deutsche Bank | 21 | \$68,130.0 |
| Evercore | 12 | \$62,613.0 |
| Jefferies | 32 | \$52,985.7 |
| Bank of America | 25 | \$51,932.0 |

DE-SPAC Legal Advisors

| Counsel | No. of Deals | Total Deal Volume (\$mn) |
|--------------------------------------|-----------------|-----------------------------|
| Kirkland & Ellis | 49 | \$135,667.2 |
| Latham & Watkins | 59 | \$130,543.3 |
| Skadden, Arps, Slate, Meagher & Flom | 32 | \$124,766.4 |
| Weil, Gotshal & Manges | 18 | \$106,550.3 |
| Ropes & Gray | 13 | \$68,286.8 |
| White & Case | 30 | \$67,888.3 |
| DLA Piper | 17 | \$51,940.4 |
| Davis Polk & Wardwell | 21 | \$47,735.3 |
| Cooley | 23 | \$47,114.3 |
| Goodwin Procter | 26 | \$43,043.0 |

Source: S&P Capital IQ; SPAC Insider.

^{*} Based on de-SPAC transactions that closed from 1/1/2018 through 12/31/2020

Select SPAC Transactions

FAIRNESS OPINION

(Pending Transaction)

On December 23, 2021, Ackrell SPAC Partners I Co. (NASDAO:ACKIU) announced it has entered into a business combination agreement with Blackstone Products in a de-SPACing transaction



Financial advisor to the special committee of the board of directors of Ackrell SPAC Partners I Co.

FAIRNESS OPINION

CBRE Acquisition Holdings, Inc. has merged with Altus Power, Inc. (NYSE:AMPS) in a de-SPACing transaction



Financial advisor to the special committee of the board of directors of CBRE Acquisition Holdings, Inc.

FAIRNESS OPINION

Environmental Impact Acquisition Corp. has merged with GreenLight Bioscience in a de-SPACing transaction and is trading under NASDAQ:GRNA

Environmental Impact Acquisition Corp.

Financial advisor to the board of directors of Environmental Impact Acquisition Corp.

FAIRNESS OPINION (Pending Transaction)

On July 9, 2021, Far Peak Acquisition Corporation (NYSE:FPAC) announced it has entered into a business combination agreement with Bullish Global



Financial advisor to the board of directors of Far Peak Corporation

FAIRNESS OPINION

CITIC Capital Acquisition Corp. (NYSE:CCAC) has merged with Quanergy Systems, Inc. in a de-SPACing transaction



Financial advisor to the board of directors of CITIC Capital Acquisition Corp.

FAIRNESS OPINION

Mudrick Capital Acquisition Corporation (NASDAQ:MUDS) has completed a business combination transaction with Hycroft Mining Corporation (NASDAQ:HYMC)



Financial advisor to the board of directors of Mudrick Capital **Acquisition Corporation**

FAIRNESS OPINION

Atlas Crest Investment Corp. (NYSE:ACIC) has merged with Archer Aviation (NYSE:ACHR) in a de-SPACing transaction



Financial advisor to the board of directors of Atlas Crest Investment Corp.

FAIRNESS OPINION

On September 15, 2021, EFJ Acquisition Corp. (NASDAQ:EFJA) announced it has entered into a business combination agreement with Pagaya Technologies Ltd.



Financial advisor to the board of directors of EJF Acquisition Corp.

FAIRNESS OPINION

Gores Holdings V has completed a business combination transaction with Ardagh Group S.A.'s (NYSE:ARD) metal packaging business



Financial advisor to the board of directors of Gores Holdings V,

All trademarks, trade names or logos referenced herein are the property of their respective owners.



For more information, please contact one of our professionals below.

Bobby Bartell, CFA

President of Corporate Finance Chicago +1 312 697 4654 bob.bartell@kroll.com

Jennifer Terrell

Director Transaction Opinions New York +1 212 450 2825 jennifer.terrell@kroll.com

Mark Kwilosz

Managing Director Transaction Opinions Chicago +1 312 697 4677 mark.kwilosz@kroll.com

Chris Janssen

Managing Director Global Head of Transaction Opinions Chicago +1 312 697 4643 chris.janssen@kroll.com

David Lu

Managing Director and Head of Asia Pacific Shanghai +86 216 032 0608 david.lu@kroll.com

David Lee

Managing Director Transaction Opinions London +1 212 871 0241 david.lee@kroll.com

Steve Burt

Managing Director Global Head of M&A Advisory Chicago +1 312 697 4600 steve.burt@kroll.com

Ray Newman

Managing Director Global Head of Transaction Advisory Services New York +1 212 871 7144 raphael.newman@kroll.com

About Kroll

Kroll provides proprietary data, technology and insights to help our clients stay ahead of complex demands related to risk, governance and growth. Our solutions deliver a powerful competitive advantage, enabling faster, smarter and more sustainable decisions. With 5,000 experts around the world, we create value and impact for our clients and communities. To learn more, visit ways kroll com

M&A advisory, capital raising and secondary market advisory services in the United States are provided by Kroll Securities, LLC (member FINRA/SIPC). M&A advisory, capital raising and secondary market advisory services in the United Kingdom are provided by Kroll Securities Ltd., which is authorized and regulated by the Financial Conduct Authority (FCA). Valuation Advisory Services in India are provided by Duff & Phelps India Private Limited under a category 1 merchant banker license issued by the Securities and Exchange Board of India.

The material in this report is for information purposes only and is not intended to be relied upon as financial, accounting, tax, legal or other professional advice. This report does not constitute, and should not be construed as soliciting or offering any investment or other transaction, identifying securities for you to purchase or offer to purchase, or recommending the acquisition or disposition of any investment. Kroll does not guarantee the accuracy or reliability of any data provided from third party resources. Although we endeavor to provide accurate information from third party sources, there can be no guarantee that such information is accurate as of the date it is received or that it will continue to be accurate in the future.